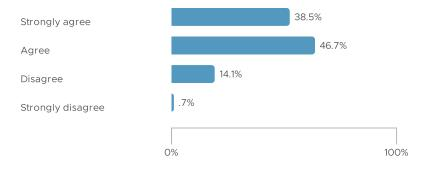
# Satisfaction

The Satisfaction domain reports how well completers feel that their preparation program prepared them for teaching.

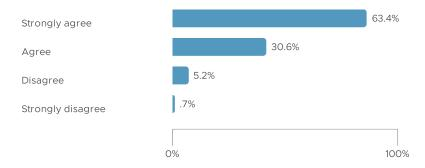
### **Preparedness from Coursework**



### What is this metric?

This metric reports how prepared cohort members felt by their EPP's coursework and program content.

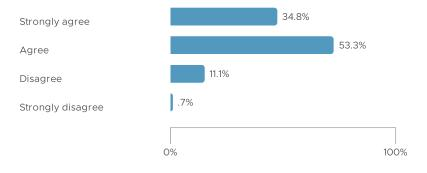
### **Preparedness from Clinical Experience**



#### What is this metric?

This metric reports how prepared cohort members felt by their clinical experience.

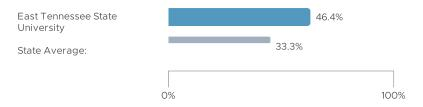
### **Overall Preparedness**



### What is this metric?

This metric reports how prepared cohort members felt overall.

## **Survey Response Rate**



## What is this metric?

Data for this domain come from the Tennessee Educator Survey. This metric shows the survey response rate for cohort members from this EPP who were employed in a Tennessee public school at the time the survey was administered (Spring 2020).